





BALCONY & TERRACE

CASSETTE AWNING IN A MODERN CUBIC DESIGN





Outdoor Blinds and Awnings Australia

Phone: +61 2 8068 9293 sales@obaau.com.au



CUBEBOX FOLDING ARM AWNING





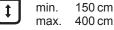


Completely sealed when in closed Heavy duty tilting point position

Slim arm design

- Sealed box protects from the elements
- Modern, cubic design
- Various mounting options to the wall, to the soffit, or to the rafter
- · Variable bracket positioning
- Awning incline adjustable from 5 ° to 35 °
- · Integrated tilt joint
- Elegant and timeless design
- Cubic cassette awning for medium to large patios
- Variable console position
- Integrated tilting joint
- · Electronic units mounted in the box





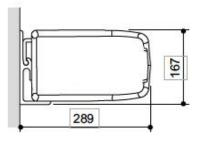


The wind resistance class can vary depending on version and dimension.

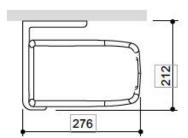




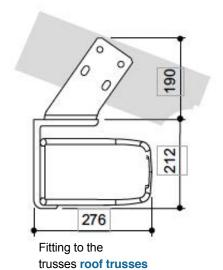
Technical Information (mm)



Fitting to the wall wall brackets



Fitting to the ceiling ceiling consoles*





COLORS

Discover the diverse options when selecting frame colours.

FABRICS

Choose from a comprehensive range of materials and colours.



ELECTRICS

More convenience thanks to the automated control and lighting systems.



Phone: +61 2 8068 9293 sales@obaau.com.au





